
Interactive Visual Reporting and Analysis with Microsoft Excel







About us

Who we are

The Centre for Continuing and Professional Education (CPE) was established in 1999 to provide continuing professional education and lifelong learning opportunities for University's staff, students, alumni and the public. As part of TAR UMT's commitment to continuing education and lifelong learning, CPE is entrusted with designing, developing and delivering various activities, workshops and programmes to meet the diverse learning needs of multiple parties.

About This Training

Data Visualisation is increasingly becoming an essential need in enhancing business decisions. This course brings users to the forefront on the technology of data visual display to enhance reporting, analysis and performance management. With visual analytics, users can spot business issues and problems needing attention at a glance and act on a timely manner. Microsoft Excel is an ideal tool in putting all these data together, making meaning out of it and displaying the analysis easily in an interactive dashboard form.



Date and Time

23 - 24 October 2023 Monday to Tuesday 9 AM to 5 PM



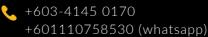
Training Venue

TAR UMT Jalan Genting Kelang, Setapak 53300 Kuala Lumpur



Trainer

Ms. Wong Wai Ling





COURSE CONTENTS







WHAT IS VISUAL REPORTING

IDENTIFYING THE RIGHT CHARTS IN VISUAL REPORTING

FORM CONTROLS

CONDITIONAL FORMATTING

APPLYING FUNCTIONS IN VISUAL REPORTING

EVALUATING CASE STUDIES

Introduce our Trainer

Wong Wai Ling

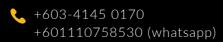
Ms Wong Wai Ling started her professional career as Consultant at Arthur Andersen & Co. She has over 12 years of working experience in the areas of Business Analyst before moving into the training industry. She has experience providing analytics and research to enhance an organization's performance management, strategic planning, system implementation and business process improvements. As a trainer, she helped participants leverage their knowledge of Microsoft Excel to increase their productivity and effectiveness in using Microsoft Excel to simplify financial reporting dashboard and analysis.





Contact Us







Interactive Visual Dashboard Reporting and Analysis with Microsoft Excel

Venue: TAR UMT, Jalan Genting Kelang, Setapak, 53300 Kuala Lumpur

Date: 23 - 24 Oct 2023 (9.00 am - 5.00 pm)

REGISTRATION FORM

Fees:

Public
RM 954.00 per participant
(inclusive of 6% Service Tax

TAR UMT Student/Alumni RM 763.20 per participant (inclusive of 6% Service Ta



The Manager

TARC Education Foundation (1033820M)

Tunku Abdul Rahman University of Management and Technology (TAR UMT)

TEL: 03-4145 0170 Email: training@tarc.edu.my

Dear Madam / Sir,

Please register the following participant(s) for the above programme: (To be completed in BLOCK LETTERS)

Name:	IC No.:	Nationality :
Email:	Mobile No. :	Designation :
Name:	IC No. :	Nationality:
Email:	Mobile No.:	Designation :
University of Management and Teo circumstances. We will NOT BE CLAIMING from HRE	und. Cancellations made thereafter will be subject of non-attendance of any registered particement(s) can be accepted at no additional cosodul Rahman University of Management and schop and all efforts will be taken to inform partices.	ected to a cancellation fee of 50% ipant(s) or the overall attendance t if notified 24 hours prior to the Technology reserves the right to ticipants of the changes. The made to Tunku Abdul Rahman and from HRD Corp under any the TAR UMT by cheque or bank
Submitted by		
Name :	Designation :	Department:
Email :	Telephone No. :	Mobile No. :
Company Name:	Company Registration No.:	
Company Address :	Company Stamp & Signature :	Date :